ODK COLLECT

SETUP GUIDE



What is ODK Collect ?

- ODK Collect is an open source Android app that replaces paper forms used in survey-based data gathering.
- It supports a wide range of question and answer types, and is designed to work well without network connectivity
 - ODK Collect is available on the Google Play Store ODK Collect needs a server component called **ODK Aggregate** which is an open source Java application that stores, analyzes, and presents XForm survey data


Prerequisites

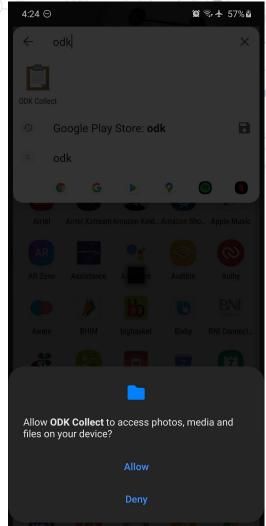
- Android Tablet or Mobile having Android version 9+
- Internet Connection
- ODK Aggregate credentials



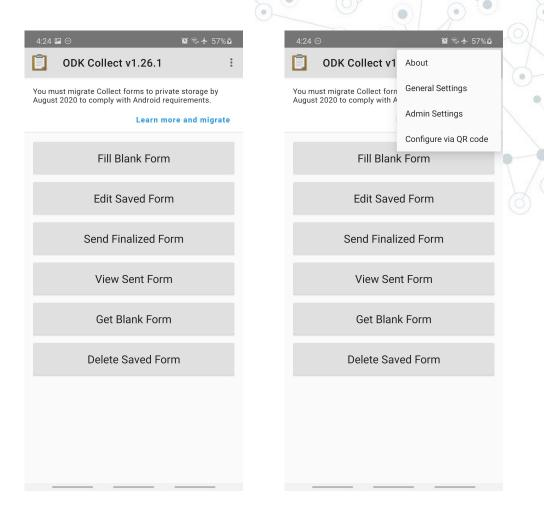
Installation

Search for ODK Collect on Play store and install the software When you run the software for the first time, it may ask for permission to access photos, medias and file. Please allow access to proceed.





- On the top right, there is a menu icon
- Select Admin Settings



 Select General Settings
 Under General Settings, select Server

Save legacy .settings file to disk Will be removed in a future version. Please use the QR code above.

User Access Control

Main Menu Settings Tap to manage main menu items

User Settings Tap to manage general settings items

Form Entry Settings Tap to manage form entry items

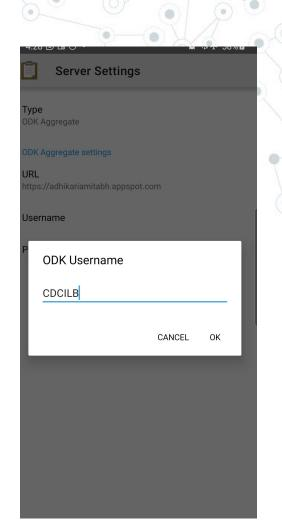
4:25		😧 🖏 🛧 5
Ē.	General Settings	
•	Server	
Ð	User interface	
n	Maps	
Ê	Form management	
\odot	User and device identit	ty

Enter the URL, Username and Password

You can use the following credentials to test the app

URL: https://adhikariamitabh.a ppspot.com Username: CDCILB Password: CDCILB

i:27 🖬 🛱 ⊖ 🔸	Q [*]	ቅታ 58%⊿		
Server Settings				
ype DK Aggregate				
DK Aggregate settings				
RL tps://opendatakit.appspot.com				
sername				
Server URL				
ps://adhikariamitabh <mark>.</mark> appspot.com 👻				
	CANCEL	ок		



Training User Credentials

- Different roles (show the different roles)
- Share credentials



- Under General Settings, click on Form Management
- Make sure Auto Send is off
 Uncheck Default to
 Finalized
- Under Constraint
 processing select Defer
 validation until finalized

5:37 × 🖲 🖬

😰 🗟 🎬 川 73% 💼

Form management

Form update

Periodic form updates check Never

Automatic download Automatically download updated versions of forms

Hide old form versions Only the newest version will appear in Fill Blank Form

Form submission

Auto send

Delete after send Deletes finalized forms and media after sending to server

Form filling

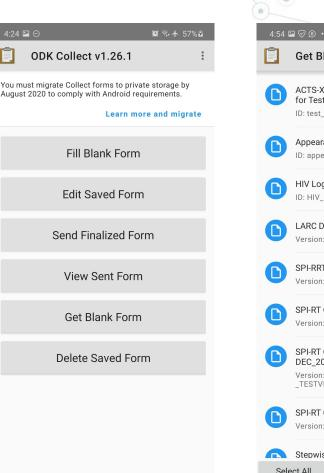
Default to finalized Mark form as finalized by default

Constraint processing Defer validation until finalized

High res video Enable high-resolution video recordings

Image size

- Come back to the main screen and click on Get Blank Form
- From the list of forms shown, select the form that you want to use for survey and click on Get Selected
- This will download the form, which you can access by clicking on Fill
 Blank Form



🗯 🗟 🛧 69% 🗷 Get Blank Form = 0 ACTS-Xpert OA Assessment Checklist for Testing Sites FINAL Sep2018 ILB ID: test survey form Appearance Widgets ID: appearance widgets HIV Logbook Data Collection ID: HIV Logbook Data Collection LARC Data Extract Form Kenya 1.0 \square Version: 1 ID: LARC KENYA 1 SPI-RRT Checklist Ver 4.0 \checkmark Version: 4 ID: SPI RRT RECV4 V4.0 SPI-RT Checklist DRC Version 3.0 Version: 7 ID: SPIRT COT 303 SPI-RT Checklist Version 3.0 DEC 2019 TEST Version: 7 ID: SPIRT COT 303 DEC 2019 TESTVERSION SPI-RT Checklist Version 3.02 Version: 3 ID: SPIRT COT 302 Stepwise Process Quality of HIV Rel Select All Refresh Get Selected

KOBO Toolbox

- Kobo Toolbox is similar to ODK
 This toolbox is currently being evaluated as a potential
 - alternative to collect SPI-RRT Data

